
# JUNCTION BOXES





#### **MAIN TECHNICAL FEATURES**

Thermoresistant material: shock resistant halogen free technopolymer on ABS base.

Self-extinguishing material: shock resistant self-extinguishing V0 (UL94) technopolymer on ABS base.

Polycarbonate material: shock resistant thermoresistant (up to 120°C) halogen free technopolymer.

Outdoor installations: high resistance to ageing and UV rays.

Halogen free: plastic materials resistant to chemicals, acids and bases containing Cadmium and halogens. Shock resistance IK08 (shocks up to 6J).

Resistance to abnormal heat (Glow Wire Test EC 60695-2-11 standard): up to 650° C for standard, up to 960°C for type A (self-extinguishing). Installation temperature: min. -5°C, max +60°C.

Operating temperature: min. -25°C, max (ABS) +70°C, max (PC) +120°C.

Boxes suitable for a complete installation, according to the Standards IEC 60670-1/24 by screw caps.

Single or multiple package with protective transparent film, packed in strong cardboard boxes.

Reference Standards:EN 60670-1:2005, EN 60670-22:2006.

Products meeting the essential requirements of L.V.D. 2014/35/UE.

Products in compliance with RoHS II - 2011/65/UE directive.

#### Thermoresistant boxes



Junction boxes with stepped glands IP44/ IP55 Series 400-411 page 277

#### Polycarbonate 120°C boxes



PC smooth sided junction boxes with blank/transparent lid Series 480/490 page 287

#### Aluminium boxes



Aluminium smooth sided junction boxes Series 485 page 294



Smooth sided junction boxes with blank/ transparent lid IP56 Series 410/420 page 280

Thermoresistant boxes junction boxes with 1/4 turn screws



Junction box with stepped glands or cable direct inlet Series 405/401 page 289


#### Wall mounting boxes



Wall mounting warning lights page 295



Smooth sided junction boxes with high blank/transparent lid IP56 Series 430/440 page 282





Smooth sided junction boxes with blank lid Series 415 page 289

IP55 Self-supporting

covers for electrical

devices

page 295



V0 self-extinguishing with

stepped glands IP44/IP55S

Series 400A

page 284

Self-extinguishing boxes V0

Junction boxes with stepped glands or cable direct inle IP55/IP56 Series 405A/401A/415A page 290



IP40/IP55 Wall boxes for electrical devices Series 300 page 296



Smooth sided junction

Series 410A

page 286

Self-extinguishing boxes V0 junction boxes with 1/4 turn screws

boxes with blank lid IP56

Junction boxes with stepped glands or cable direct inlet IP55/IP56 Series 406A/407A/416A page 291

#### Alveolar boards



Boards with alveolar or smooth reversible door page 297

273

C elettrocanali

# MAIN TECHNICAL FEATURES

Particularly strong design to grant the right rigidity also on rough or irregular walls

Integrated hinges for an easy and quick installation

The back plates, the din rails and the brass terminal blocks can be mounted very easily thanks to the proper guides

Wall fixing bracket plastic to keep IPprotection and double insulation



A draining hole can be easily made in the box wall

Soft stepped glands perfectly fitting to the box and easy to cut

Anticorrosive steel captive screws or quick-closing ¼ turn plastic captive screws

Lid with integrated gasket

The wall mounting junction boxes are manufactured eiter with thermoresistant halogen free raw material (GWT 650°C) or with self-extinguishing raw material (GWT 960°C and V0 according to the Standard UL94). With 175 items, divided in different series, the range of the wall mounting boxes fulfils any distribution or derivation need the installer has: stepped glands or smooth sides, solid or clear covers, low or high covers, steel or plastic screws.

The boxes made of selfextinguishing ABS with a high resistance to abnormal heat (960° C) is suitable for the heaviest applications and, in the red version, can be used in fire and security systems.

The polycarbonate boxes offer the installers the ideal solution for their specific and particular applications. The boxes can be installed very easily and quickly thanks to the accessories supplied with the box or available as fittings.

The high mechanical strength protects the wiring devices and equipments in the outdoor installations, in industrial and civil applications.

The range also include the boxes suitable for electrical devices like GW systems, Magic or similar ones.

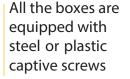
274



# MAIN TECHNICAL FEATURES

Integrated hinge with snap, possibility to separate the cover, 90° opening of the cover at box edge

The bottom has some guides to directly fix the brass terminal blocks, the devices or the back plates







Plastic and steel back plates to fix wiring devices and equipments

The covers are closed by steel screws, insulating screws or quickclosing ¼ turn screws



The lid of the quickclosing boxes is linked to the bottom for the max. functionality in any condition of installation

The junction boxes are characterized by some peculiar solutions which make the cabling works easier and quicker, which means a sure time and money saving for the installer.

From the dimensions 300x220cm the boxes have a separable integrated hinge: that means no kit to install, 90° opening of the cover at box edge, the lid can be separated from the box without any tool and snapped again after carrying out the wiring or the assembling in the workshop.

The steel or plastic back plates are

a sure advantage because they can be wired in the workshop and then installed; they allow to make the most of the room available, gaining in this way a more efficient installation

The bottom guides existing in any box model allow to fix the brass terminal blocks, the DIN rails EN50022, the equipments and the back plates directly to the box bottom.

The box with 1/4 turn screws have the references on the cover: "0" closed and "1" open. Once aligned to the screw slot they clearly indicate if the cover is closed or open.

Two of the four losless screws are linked to the bottom, which can be easily separated to make the fixing and the wiring works easier and mounted again also in a different position.

If the junction boxes are put on conductive surfaces, they can be equipped with the screw caps (to be bought separately) to gain a double insulation. In this way they become fully insulated according to the Standard EN 60670-1/24.

**EC**elettro**canali** 

# mounting examples

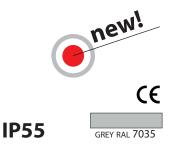




### POLYETHYLENE CABLE JUNCTION BOXES SERIES 411

#### MAIN TECHNICAL FEATURES:

- Bottom and lid made of shock resistant polyethylene technopolymer, and high resistance to UV rays.
- Halogen free.
- Snap-on cover, assembly without tools.
- Ideal for lighting systems.
- Cable direct inlets.
- Rigid conduit direct inlets (Ø 16 mm).



### Direct inlet cable junction boxes - IP55

ITEM	INTERNAL DIMENSIONS mm	CABLE DIAMETER mm	CONDUIT DIAMETER mm	PACKAGING PIECES
EC411C1	71x33x30	Ø 8-14 / Ø 7-9	Ø 16 lato lungo	100
EC411C2	65x65x30	Ø 8-14	Ø 16 sui 4 lati	50
EC411C3	75x75x34	Ø 8-14	Ø 16 sui 4 lati	36
EC411C4	90x90x34	Ø 8-14	Ø 16 sui 4 lati	46







EC411C4

**EC**elettro**canali** 

**IP44** 

CE

GREY RAL 7035

enew!

# JUNCTION BOXES WITH STEPPED GLANDS **SERIES 400**

MAIN TECHNICAL FEATURES:

• Bottom and lid made of thermoresistant ABS.

- Snap-on cover, assembly without tools.
- Possibility of a double insulation with optional caps.
- Threaded holes for wall mounting and system to prevent unscrewing.
- Soft stepped glands.
- 5-piece package with protective transparent film.

### Junction boxes with stepped glands - snap-on cover - IP44

ITEM	INTERNAL DIMENSIONS mm	HOLE NUMBER	MAX. CONDUIT DIAM. mm	PACKAGING PIECES
EC400C1	Ø 65x35	4	20	5/120
EC400C2	Ø 80x40	4	20	5/150
EC400C3	80x80x40	6	20	5/160

## Smooth sided junction boxes - with prepared holes - IP44

ITEM	INTERNAL DIMENSIONS	HOLE	MAX. CONDUIT	PACKAGING
	mm	NUMBER	DIAM. mm	PIECES
EC410C3	80x80x40	6	20	5/150







### JUNCTION BOXES WITH STEPPED GLANDS SERIES 400

#### MAIN TECHNICAL FEATURES:

• Bottom and lid made of thermoresistant ABS.

- Cover with metal or plastic screws closure where specified.
- High-resistant soft rubber inner gasket.
- Soft stepped glands.
- Possibility of a double insulation with optional caps.
- Internal guide to fix the DIN rail EN 50022, brass terminal blocks or back plates.
- Single package with protective transparent film.



GREY RAL 7035

**IP55** 

ITEM	INTERNAL DIMENSIONS mm	HOLE NUMBER	MAX. CONDUIT DIAM. mm	PACKAGING PIECES
EC400C4	100x100x50	6	25	1/90
EC400C4	100x100x50	0	25	1/90
EC400C4R	120x80x50	6	25	1/90
EC400C5	150x110x70	10	25	1/45
EC400C6	190x140x70	10	32	1/25
EC400C7·	240x190x90	12	32	1/14
EC400C8*	300x220x120	12	32	1/6
EC400C9*	380x300x120	12	40	1/4
EC400C10*	460x380x120	14	40	1/4

#### Nylon screws





EC400C8

EC400C9

EC400C10

### SMOOTH SIDED JUNCTION BOXES SERIES 410

#### MAIN TECHNICAL FEATURES:

- Bottom and lid made of thermoresistant ABS.
- Cover with metal or plastic screws where specified.
- High-resistant soft rubber inner gasket.
- Possibility of a double insulation with optional caps.
- Internal guide to fix the DIN rail EN 50022, brass terminal blocks or back plates.
- Single package with protective transparent film.



**IP56** 

GREY RAL 7035


ITEM	INTERNAL DIMENSIONS mm	PACKAGING PIECES
EC410C4	100x100x50	1/100
EC410C4R	120x80x50	1/100
EC410C5	150x110x70	1/42
EC410C6	190x140x70	1/24
EC410C7•	240x190x90	1/16
		.,
EC410C8*	300x220x120	1/6
	5000/220/120	1,0
EC410C9*	380x300x120	1/4
	500,500,120	1/ 1
EC410C10*	460x380x120	1/4
20410010	+0073807120	1/4

1

Nylon screws

280







### SMOOTH SIDED JUNCTION BOXES SERIES 420

#### MAIN TECHNICAL FEATURES:

- Bottom made of thermoresistant ABS.
- Polycarbonate transparent smoky grey cover metal or plastic screws where specified.
- High-resistant soft rubber inner gasket.
- Possibility of a double insulation with optional caps.
- Internal guide to fix the DIN rail EN 50022, brass terminal blocks or back plates.
- Single package with protective transparent film.



GREY RAL 7035

IP56

ITEM	INTERNAL DIMENSIONS mm	PACKAGING PIECES
EC420C5	150x110x70	1/42
EC420C6	190x140x70	1/24
EC420C7·	240x190x90	1/16
EC420C8*	300x220x120	1/6
EC420C9*	380x300x120	1/4
EC420C10*	460x380x120	1/4

Nylon screws







EC420C6 EC420C7

EC420C8

EC420C9

EC420C10

C elettro**canali** 

### SMOOTH SIDED JUNCTION BOXES - HIGH LID SERIES 430

#### MAIN TECHNICAL FEATURES:

- Bottom made of thermoresistant ABS.
- The high lid assures a big inner volume for industrial applications.
- ${\boldsymbol{\cdot}}$  Cover with metal or plastic screws where specified.
- High-resistant soft rubber inner gasket.
- ${\boldsymbol{\cdot}}$  Possibility of a double insulation with optional caps.
- Internal guide to fix the DIN rail EN 50022, brass terminal blocks or back plates.
- Single package with protective transparent film.

CE

IP56 GREY RAL 7035

ITEM	INTERNAL DIMENSIONS mm	PACKAGING PIECES
EC430C5	150x110x140	1/18
EC430C6	190x140x140	1/16
EC430C7•	240x190x160	1/8
EC430C8*	300x220x180	1/4
EC430C9*	380x300x180	1/3

Nylon screws









### SMOOTH SIDED JUNCTION BOXES - HIGH TRANSPARENT LID SERIES 440

#### MAIN TECHNICAL FEATURES:

- Bottom made of thermoresistant ABS.
- The high lid assures a big inner volume for industrial applications.
- Polycarbonate transparent smoky grey screw cover metal or plastic screws where specified.
- High-resistant soft rubber inner gasket.
- Possibility of a double insulation with optional caps.
- Internal guide to fix the DIN rail EN 50022, brass terminal blocks or back plates.
- Single package with protective transparent film.



GREY RAL 7035

**IP56** 

ITEM	INTERNAL DIMENSIONS mm	PACKAGING PIECES
EC440C5	150x110x140	1/18
EC440C6	190x140x140	1/16
EC440C7•	240x190x160	1/8
EC440C8*	300x220x180	1/4
EC440C9*	380x300x180	1/3

Nylon screws

\* Nylon screws and hinged lid







EC440C5

EC440C7

EC440C8

EC440C9

C elettro**canali** 

### JUNCTION BOXES WITH STEPPED GLANDS SERIES 400A

#### MAIN TECHNICAL FEATURES:

- Bottom and lid made of self-extinguishing V0 (UL94) ABS.
- Resistance to abnormal heat : up to 960° C (Glow Wire Test according to the Standard IEC 60695-2-11).
- Snap-on cover, assembly without tools.
- Possibility of a double insulation with optional caps.
- Threaded holes for wall mounting and system to prevent unscrewing.
- Soft stepped glands.
- 5-piece package with protective transparent film.



IP44 GREY RAL 7035

ITEM	INTERNAL DIMENSIONS mm	HOLE NUMBER	MAX. CONDUIT DIAM. mm	PACKAGING PIECES
EC400C1A	Ø 65x35	4	20	5/120
EC400C2A	Ø 80x40	4	20	5/150
EC400C3A	80x80x40	6	20	5/160









**IP55** 

#### JUNCTION BOXES WITH STEPPED GLANDS SERIES 400A

#### MAIN TECHNICAL FEATURES:

• Bottom and lid made of self-extinguishing V0 (UL94) ABS.

• Resistance to abnormal heat : up to 960° C (Glow Wire Test according to the Standard IEC 60695-2-11).

- Cover with metal or plastic screws where specified.
- High-resistant soft rubber inner gasket.
- Soft stepped glands.
- Possibility of a double insulation with optional caps.
- Internal guide to fix the DIN rail EN 50022, brass terminal blocks or back plates.
- Single package with protective transparent film.

ITEM	INTERNAL DIMENSIONS mm	HOLE NUMBER	MAX. CONDUIT DIAM. mm	PACKAGING PIECES
EC400C4A	100x100x50	б	25	1/90
EC400C4RA	120x80x50	6	25	1/90
EC400C5A	150x110x70	10	25	1/45
EC400C6A	190x140x70	10	32	1/25
EC400C7A•	240x190x90	12	32	1/14
EC400C8A*	300x220x120	12	32	1/6
EC400C9A*	380x300x120	12	40	1/4
EC400C10A*	460x380x120	14	40	1/4

Nylon screws

\* Nylon screws and hinged lid



CE

GREY RAL 7035



EC400C4A EC400C4RA EC400C5A EC400C6A

EC400C7A

EC400C8A

EC400C9A

EC400C10A

**IP56** 

CE

GREY RAL 7035

### SMOOTH SIDED JUNCTION BOXES SERIES 410A


#### MAIN TECHNICAL FEATURES:

- Bottom and lid made of self-extinguishing V0 (UL94) ABS.
- Resistance to abnormal heat : up to 960° C (Glow Wire Test according to the Standard IEC 60695-2-11).
- Cover with metal or plastic screws where specified.
- High-resistant soft rubber inner gasket.
- Possibility of a double insulation with optional caps.
- Internal guide to fix the DIN rail EN 50022, brass terminal blocks or back plates.
- Single package with protective transparent film.

	ITEM	INTERNAL DIMENSIONS mm	PACKAGING PIECES
	EC410C4A	100x100x50	1/100
	EC410C4RA	120x80x50	1/100
	EC410C5A	150x110x70	1/42
	EC410C6A	190x140x70	1/24
	EC410C7A•	240x190x90	1/16
	EC410C8A*	300x220x120	1/6
	EC410C9A*	380x300x120	1/4
	EC410C10A*	460x380x120	1/4
Nylon screws			$\frown$

\* Nylon screws and hinged lid





286



### SMOOTH SIDED JUNCTION BOXES SERIE 480

#### MAIN TECHNICAL FEATURES:

- Bottom and lid made in polycarbonate with heat resistance up to 120° C, for heavy installations.
- Cover with metal or plastic screws where specified.
- High-resistant soft rubber inner gasket.
- Possibility of a double insulation with optional caps.
- Internal guide to fix the DIN rail EN 50022, brass terminal blocks or back plates.
- Single package with protective transparent film.




GREY RAL 7035

**IP56** 

INTERNAL DIMENSIONS PACKAGING ITEM mm PIECES EC480C4 100x100x50 1/100 EC480C4R 120x80x50 1/100 EC480C5 150x110x70 1/42 EC480C6 190x140x70 1/24 EC480C7· 240x190x90 1/16 EC480C8\* 300x220x120 1/6 EC480C9\* 380x300x120 1/4 EC480C10\* 460x380x120 1/4

Nylon screws





C elettro**canali** 

### SMOOTH SIDED JUNCTION BOXES - HIGH LID SERIES 490

#### MAIN TECHNICAL FEATURES:

- Bottom and lid made in polycarbonate with heat resistance up to 120°C , for heavy installations.
- The high lid assures a big inner volume for industrial applications.
- Cover with metal or plastic screws where specified.
- High-resistant soft rubber inner gasket.
- Possibility of a double insulation with optional caps.
- Internal guide to fix the DIN rail EN 50022, brass terminal blocks or back plates.
- Single package with protective transparent film.

CE

IP56 GREY RAL 7035

ITEM	INTERNAL DIMENSIONS mm	PACKAGING PIECES
EC490C5	150x110x140	1/18
EC490C6	190x140x140	1/16
EC490C7•	240x190x160	1/8
EC490C8*	300x220x180	1/4
EC490C9*	380x300x180	1/3

Nylon screws

\* Nylon screws and hinged lid









EC490C5

EC490C7

EC490C8

EC490C9



**IP55** 

**IP56** 

CE

GREY RAL 7035

### QUICK-CLOSING JUNCTION BOXES - 1/4 TURN SCREWS SERIES 401/405/415

#### MAIN TECHNICAL FEATURES:

- Bottom and lid made of thermoresistant halogen free ABS, smooth side .
- Quick-closing 1/4 turn plastic screws.
- New linking system of the cover to the box bottom.
- High-resistant soft rubber inner gasket.
- Possibility of a double insulation with optional caps.
- Bottom suitable to house the brass terminal blocks.
- Single package with protective transparent film.

### Junction boxes with cable direct inlet - IP55

ITEM	INTERNAL DIMENSIONS mm	HOLE NUMBER	MIN MAX. DIAM. mm	PACKAGING PIECES
EC401C4	105x105x55	7	2,5 - 20	1/60
EC401C5	155x110x70	10	2,5 - 20	1/45

#### Junction boxes with stepped glands- IP55

ITEM	INTERNAL DIMENSIONS mm	HOLE NUMBER	MAX. CONDUIT DIAM. mm	PACKAGING PIECES
EC405C4	105x105x55	7	25	1/60
EC405C5	155x110x70	10	25	1/45

### Smooth sided juntion boxes - IP56

ITEM	INTERNAL DIMENSIONS mm	PACKAGING PIECES
EC415C4	105x105x55	1/80
EC415C5	155x110x70	1/42





**IP55** 

**IP56** 

CE

GREY RAL 7035

### QUICK-CLOSING JUNCTION BOXES - 1/4 TURN SCREWS SERIES 401A/405A/415A

#### MAIN TECHNICAL FEATURES:

- Bottom and lid made of self-extinguishing V0 (UL94) ABS.
- Resistance to abnormal heat : up to 960° C (Glow Wire Test according to the Standard IEC 60695-2-11).
- Quick-closing 1/4 turn plastic screws.
- High-resistant soft rubber inner gasket.
- Soft stepped glands.
- Possibility of a double insulation with optional caps.
- Bottom suitable to house the brass terminal blocks
- Single package with protective transparent film.

# Junction boxes with cable direct inlet - IP55

ITEM	INTERNAL DIMENSIONS mm	HOLE NUMBER	MIN MAX. DIAM. mm	PACKAGING PIECES
EC401C4A	105x105x55	7	2,5 - 20	1/60
EC401C5A	155x110x70	10	2,5 - 20	1/45

#### Junction boxes with stepped glands- IP55

ITEM	INTERNAL DIMENSIONS mm	HOLE NUMBER	MAX. CONDUIT DIAM. mm	PACKAGING PIECES
EC405C4A	105x105x55	7	25	1/60
EC405C5A	155x110x70	10	25	1/45

#### Smooth sided juntion boxes - IP56

ITEM	INTERNAL DIMENSIONS mm	PACKAGING PIECES
EC415C4A	105x105x55	1/80
EC415C5A	155x110x70	1/42







### QUICK-CLOSING JUNCTION BOXES - 1/4 TURN SCREWS SERIES 406A/407A/416A

#### MAIN TECHNICAL FEATURES:

- Bottom and lid made of self-extinguishing V0 (UL94) ABS.
- Resistance to abnormal heat : up to 960° C (Glow Wire Test according to the Standard IEC 60695-2-11).
- Quick-closing 1/4 turn plastic screws.
- High-resistant soft rubber inner gasket.
- Soft stepped glands.

EC407C4A

- Possibility of a double insulation with optional caps.
- Bottom suitable to house the brass terminal blocks
- Single package with protective transparent film.

IP55	CE
IP56	RED RAL <b>3000</b>

#### Junction boxes with cable direct inlet - IP55

ITEM	INTERNAL DIMENSIONS mm	HOLE NUMBER	MIN MAX. DIAM. mm	PACKAGING PIECES
EC407C4A	105x105x55	7	2,5 - 20	1/60
EC407C5A	155x110x70	10	2,5 - 20	1/45

### Junction boxes with stepped glands- IP55


ITEM	INTERNAL DIMENSIONS mm	HOLE NUMBER	MAX. CONDUIT DIAM. mm	PACKAGING PIECES
EC406C4A	105x105x55	7	25	1/60
EC406C5A	155x110x70	10	25	1/45

#### Smooth sided juntion boxes - IP56

EC407C5A

EC406C4A

ITEM	INTERNAL DIMENSIONS mm	PACKAGING PIECES
EC416C4A	105x105x55	1/80
EC416C5A	155x110x70	1/42



EC406C5A

EC416C4A

EC416C5A

# BACK PLATES SERIES 450 / DIN RAILS SERIES 460

#### MAIN TECHNICAL FEATURES BACK PLATES:

- Made of galvanized steel, with anticorrosive electrolytic treatment.
- Easy fixing thanks to the holes on the bottom box.
- Fixing self-tapping screws included.
- Available also in insulating material.
- Single packaging.

#### MAIN TECHNICAL FEATURES DIN RAILS:

- Made of galvanized steel, with anticorrosive tropicalized treatment.
- Guides in accordance with the Reference standard DIN EN 50022.
- Available with perforated back on request.

#### Back plates

ITEM		FOR BOX THICKN		NESS mm PACKAGING	
METAL	INSULANTING	DIMENSIONS	METAL	INSULANTING	PIECES
		· · · · · · · · · · · · · · · · · · ·			
EC450P6	EC451P6	190x140	1,2	4,0	1/30
EC450P7	EC451P7	240x190	1,2	4,0	1/30
EC450P8	EC451P8	300x220	1,2	4,0	1/20
EC450P9	EC451P9	380x300	1,2	4,0	1/10
EC450P10	EC451P10	460x380	1,2	4,0	1/10

### DIN EN 50022 rails for boxes


ITEM (DIN RAILS)	FOR BOX DIMENSIONS	LENGTH mm	PACKAGING PIECES
EC460D5	150x110	150	10
EC460D6	190x140	180	10
EC460D7	240x190	230	10
EC460D8	300x220	290	10
EC460D9	380x300	370	10
EC460D10	460x380	450	10

#### DIN EN 50022 rails

ITEM	LENGTH mt	DESCRIPTION TYPE	DIMENSIONS mm	PACKAGING PIECES
EC460	2	<b>BLANK DIN RAIL</b>	35x7,5x1	20
EC460F	2	PERFORATED DIN RAIL	35x7,5x1	20
EC46015	2	<b>BLANK DIN RAIL</b>	35x15x1,5	10

#### Spare screws for boxes series 400

ITEM	DESCRIZIONE	PACKAGING PIECES
EC400KV1	Kit of 10 inox screws for boxes C4-C5-C6	10 kit
EC400KV2	Kit of 10 plastic screws for boxes C7	10 kit
EC400KV3	Kit of 10 plastic screws for boxes C8-C9-10	10 kit



EC450P

EC460D

EC400KV2



### PLASTIC STEPPED GLANDS SERIES 470 / CAPS SERIES TFLEX / **TERMINAL BLOCKS SERIES 890**

#### MAIN TECHNICAL FEATURES:

• Stepped glands made of soft self-extinguishing plastic material.• Up to 6 concentric circles.

• Insulation caps made of transparent polyethylene. • They assure a double insulation to in the boxes.

• Series 890: made in self-extinguishing PA6.6.

#### Soft technopolymer stepped glands

ITEM	MAX. CONDUIT DIAMETER mm	Ø HOLE mm	PACKAGING PIECES
EC47020	20	23	100/800
EC47025	25	29	100/600
EC47032	32	37	100/500
EC47040	40	48	100/300

### Glands for direct inlet made of soft technopolymer Ø 25 mm

ITEM	MIN MAX DIAM. mm	Ø HOLE mm	PACKAGING PIECES
EC47025S	2,5 - 20	29	100/600

#### Screw caps for double insulation

ITEM	FOR BOX TYPE	PACKAGING PIECES
ECTFLEX13	C1-C2-C3-C4	100/2000
ECTFLEX18	C5-C6-C7-C8	100/2000
ECTFLEX25	C9-C10	100/1500

### Insulated brass terminal blocks to be set on DIN RAIL EN 50022

ITEM	HOLES AND SECTION mm <sup>2</sup>	COLOUR	PACKAGING PIECES
EC890050	Section 1x35 - 6x16		10/340
EC890051	Section 1x35 - 1x25 - 10x16	•	10/320
EC890052	Section 1x35 - 2x25 - 12x16		10/240
EC890053	Section 1x35 - 6x16	Section 1x35 - 6x16	
EC890054	Section 1x35 - 1x25 - 10x16	ion 1x35 - 1x25 - 10x16	
EC890055	Section 1x35 - 2x25 - 12x16	on 1x35 - 2x25 - 12x16	
EC890056	Section 1x35 - 6x16		10/340
EC890057	Section 1x35 - 1x25 - 10x16		10/320
EC890058	Section 1x35 - 2x25 - 12x16		10/240

#### Wall fixing bracket plastic to keep IP-protection and double insulation

ITEM		USE		EXTERNAL DIMENSIONS mm	PACKAGING PIECES
EC600SF	for all boxes series 400 / 410 / 420 / 430 / 440 / 480 / 490			20x13x59	50
	dime	nsions C6/C7/C8/C9	/C10		
		0			
EC47025S EC1	TFLEX13 ECTFLEX18	ECTFLEX25	PROPERTY AND		

EC47025 EC47032 EC47020 EC47040



EC890



GREY RAL 7035

**IP66** 

CE

GREY RAL 9006

### WALL MOUNTING ALUMINIUM BOXES SERIES 485

MAIN TECHNICAL FEATURES: • Bottom and lid made of aluminium alloy EN AB 46100 according to the Reference Standard UNI EN 1676.

- · Boxes painted with epoxy resins.
- EPDM gaskets, stainless steel AISI 304 screws.
- · Complete with earth connections, wall brackets incorporated in the bottom
- Operating and installation range temperature : min. -40°C, max +125 °C.
- Impact resistance : IK07 (impact up to 2J).
- Suitable to house back plates and DIN rails EN 50022.
- Single package with protective transparent film.

#### Smooth sided aluminium boxes

ITEM	INTERNAL DIMENSIONS W x H x D mm	EXTERNAL DIMENSIONS W x H x D mm	PACKAGING PIECES	
FC40FC1	00,00,72	100-100-50	1/22	
EC485C1	90x90x53	100x100x59	1/32	
EC485C2	128x103x55	140x115x60	1/24	
EC485C3	154x129x58	166x142x64	1/16	
EC485C4	178x155x74	192x168x80	1/18	
EC485C5	239x202x85	253x217x93	1/8	
EC485C6	294x244x114	314x264x122	1/2	
* EC485C7	392x298x144	410x315x153	1/2	

#### Back plates for aluminium boxes

ITEM	FOR BOX DIMENSIONS mm	PLATE DIMENSIONS mm	HOLE CENTRE DISTANCE mm	PACKAGING PIECES
EC455P2	140x115	122x97	107x66	1/30
EC455P3	166x142	147x123	121x98	1/30
EC455P4	192x168	165x124	153x112	1/30
EC455P5	253x217	206x172	188x153	1/20
EC455P6	314x264	254x210	238x198	1/10
EC455P7	410x315	349x260	333x248	1/10

### DIN rails EN 50022 for aluminium boxes

ITEM	FOR BOX DIMENSIONS mm	LENGTH mm	PACKAGING PIECES
EC465D1	100x100	87	10
EC465D2	140x115	125	10
EC465D3	166x142	150	10
EC465D4	192x168	170	10
EC465D5	253x217	235	10
EC465D6	314x264	285	10
EC465D7	410x315	345	10

\* IP55





CE

# WALL MOUNTING WARNING LIGHTS AND SELF-SUPPORTING COVERS SERIES 320/316



### Wall mounting warning lights

ITEM	COLOUR	EXTERNAL DIMENSIONS W x H x D mm	PACKAGING PIECES
EC320B	BLUE	67x83x91	1/30
EC320R	RED	67x83x91	1/30
EC320V	GREEN	67x83x91	1/30
EC320G	YELLOW	67x83x91	1/30
EC320T	TRANSPARENT	67x83x91	1/30

### Self-supporting protecting cover for devices GW system, like MAGIC or similar

ITEM	DESCRIPTION	COLOUR	EXTERNAL DIMENSIONS W x H x D mm	PACKAGING PIECES
EC316B	Self-supporting 3 gang cover	WHITE RAL 9001	130x85x24	1/40
EC316G	Self-supporting 3 gang cover	GREY RAL 7035	130x85x24	1/40
EC316N	Self-supporting 3 gang cover	BLACK RAL 7021	130x85x24	1/40



CE

### WALL BOXES FOR ELECTRICAL DEVICES SERIES 300/310

#### MAIN TECHNICAL FEATURES:

- Suitable for electrical devices Magic, GW System or similar.
- Ready to house ø 20 mm conduits.
- Stepped glands made of soft plastic material .
- IP55 with protection door , with soft transparent heart.

				IP40 GREY RAL 7035
ITEM	DEVICES NR.	IP	EXTERNAL DIMENSIONS W x H x D mm	PACKAGING PIECES
EC300A1	1	40	67x83x51	1/60
EC300A2	2	40	67x83x51	1/60
EC300A3	3	40	100x83x51	1/40
EC300A4	4	40	122x83x51	1/30
EC300A6	6	40	177x83x51	1/20
EC300A4V	4 (2+2 Vertical)	40	67x180x51	1/25
EC300A6V	6 (3+3 Vertical)	40	100x180x51	1/18
EC310A1	1	55	67x83x59	1/50
EC310A2	2	55	67x83x59	1/50
EC310A3	3	55	100x83x59	1/35
EC310A4	4	55	122x83x59	1/25
EC310A4V	4 (2+2 Vertical)	55	67x180x59	1/20
EC310A6V	6 (3+3 Vertical)	55	100x180x59	1/15





296



#### BOARDS WITH ALVEOLAR OR SMOOTH REVERSIBLE DOOR SERIES 650

#### MAIN TECHNICAL FEATURES:

- Bottom and lid made of thermoresistant halogen free technopolymer .
- Double-structured reversible door: alveolar or smooth
- Shock resistance IK 08 (shocks up to 5J).
- Back and side pre-cuttings for an easy opening and conduit inlet.
  The bottom has integrated supports to house the back plates or the DIN rails.
  Cover fixing screws made of anticorrosive galvanized steel .
  Screw caps for double insulation included.
- EXTERNAL DIMENSIONS **KNOCKOUTS KNOCKOUTS** PACKAGING ITEM WxHxDmm EVERY SIDE Ø EVERY HEAD Ø PIECES EC65001 200x150x40 3x20 mm 3x20 mm 1/20 EC65002 200x150x60 3x20 mm 3x20 mm 1/40 EC65003 3x20 mm 3x20 mm 200x150x80 1/28 EC65004 300x200x40 5x25 mm 3x25 mm 1/30 EC65005 300x200x60 5x25 mm 3x25 mm 1/16 EC65006 5x25 mm 3x25 mm 300x200x80 1/12 5x25 mm 3x25 mm EC65007 300x200x120 1/8 EC65008 400x300x60 6x25 mm 5x25 mm 1/8 EC65009 400x300x80 6x25 mm 5x25 mm 1/6 1/4 EC65010 400x300x120 6x25 mm 5x25 mm

